# UNESCO HERITAGE TWIN - W@NDERERS

An e-twinning project with members from

Greece (Thermi, Thessaloniki), Italy (Palermo, Sicily), Spain (Santa Maria, Mallorca) and Portugal (Terceira, Azores)

#### **UNESCO Heritage Twin-W@nderers**



With this project we intend to put European teenagers in contact to discover all together different UNESCO heritage sites, encouraging them to be involved in their conservation. Students will also discover the role and importance of UNESCO and the importance of protecting our heritage, as local citizens and as tourists. Taking into account this is a cooperative project we will also work on three international days to foster the sense of cooperation.

3<sup>rd</sup> junior high school of Thermi


- Lymperopoulou Georgia (project cofounder)
- Raniou Katerina
- Sevastidou Maria
- Spiliopoulou Peggy
- Florou Virginia

IES Santa Maria:

- Maria Xisca Ballester (project founder)
- ICS Vittorio Emanuele III
- Daniela Di Fiore
  Escola Francisco Ferreira
- Vanda Camara



## Our project and goals



 With this project we intend to put European teenagers in contact to discover all together different UNESCO heritage sites, encouraging them to be involved in their conservation. Students will also discover the role and importance of UNESCO and the importance of protecting our heritage, as local citizens and as tourists. Taking into account this is a cooperative project we will also work on three international days to foster the sense of cooperation.

## E-TWINNING AND NETIQUETTE

**AN ITRODUCTION** 

STUDENTS' VIEWS AND RULES

- We wrote down our expectations from participating in an eTwinning project.
- In ICT class and during our webex meetings every Monday afternoon, we discussed the right and creative use of this and other platforms and social networks.
- Students created pages for 9 netiquette rules, voted for the best ones and then created their own relevant e-book, in Greek and english!

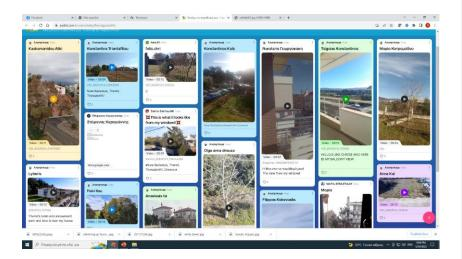




Introducing ourselves and our neighborhoods using web 2.0 tools in a creative and collaborative way







# Each country and school presented their tangible UNESCO heritage (ppt, pdf, google ppt)

We described the monuments using our native language and translation in english, giving a general basic outline of each monument.

At our second meeting, while presenting our group work, we found out our common traditional elements, like architectural rhythms and church paintings!

## ANGRA DO HEROÍSMO

THE CITY OF ANGRA DO HEROÍSMO IS LOCATED ON TERCEIRA ISLAND, IN THE AZORES. THE ARCHITECTURAL ENSEMBLE OF THE HISTORIC CENTER OF THE CITY WAS CLASSIFIED AS A WORLD HERITAGE SITE BY UNESCO ON DECEMBER 7, 1983.





## Defense watchtowers







#### THE PALATINE CHAPEL

The Palatine chapel consists of three corridors dedicated to Saints Peter and Paul. This building built inside the Norman palace was wanted by Ruggiero II as a place of worship. The oldest dating mosaics are those of the dome,



dating back to the original construction of 1143. On the arches of the presbytery, the representations of the Annunciation, the Presentation in the Temple, in the apse the blessing Christ.

# We worked together and found out about our intangible heritage

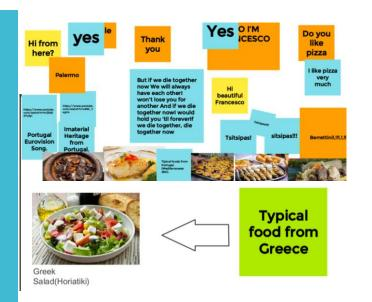
We have many things in common!

That's what we discovered at our third meeting:

Mediterranean diet

Drystone music, like rebetiko and fados

Medieval hymns











Mersinouda, Greece / drystone houses

We were wondering about **UNESCO** and managed to answer our questions (google ppt, quizizz, kahoot!)

# ppt and website presentations and videos





# Quizzes, scratch and genially games

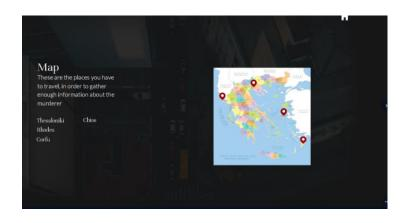


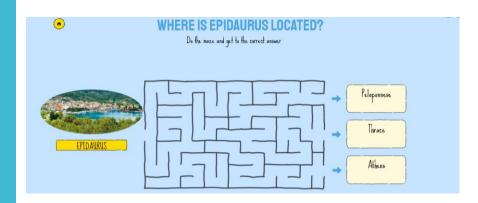


## Gamification!

(labyrinth, escape room, treasure hunt, hidden image)

## genial.ly gamification









# Our School trips to UNESCO monuments (more games!)

In the following link there is a video of the mallorcan school trip to Serra de Tramuntana, their UNESCO heritage natural monument:

<u>https://www.youtube.com/watch?v</u> <u>=sHyqMNYpxBo&t=97s</u>

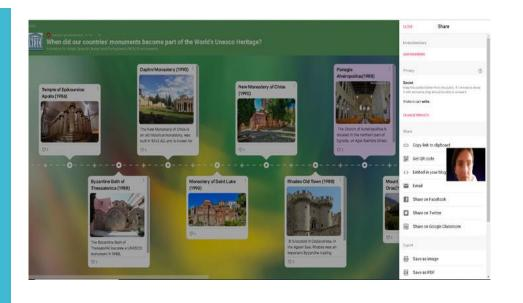








Common work with our partners: a **UNESCO** monument timeline, a common diary with our UNESCO monuments, our jamboards on intangible heritage, a map of our countries and monuments

















Online meetings with our partners from Sicily -Italy, Mallorca - Spain and Azores – Portugal were the best (December, March, May)!

1<sup>st</sup> and 2<sup>nd</sup> online meeting: introducing ourselves, our regions and monuments (December, March)





3<sup>rd</sup> online meeting: working as groups on intangible UNESCO heritage (May 18<sup>th</sup>)





Parcel exchange, cards, wishes, traditional souvenirs and gifts!















#### Vanda Câmara

Good morning, yesterday we received the box from Greece, the students were very excited. We love the content, both the Christmas decorations and the "Book" which was an excellent idea, our classroom is already decorated with the memory of Greece. We are preparing a box for Greece, Italy and Spain, but we are waiting for some pamphlets about the World Heritage city



## Project presentation

AT THE SCHOOL PAPER AND AT THE SCHOOL WEBPAGE


A PHOTO EXHIBITION AT THE CULTURAL CENTER OF THERMI ORGANISED BY MRS SEVASTIDOU WITH PHOTOS SHE TOOK FROM OUR SCHOOLTRIPTO THESSALONIKI'S UNESCO MONUMENTS (OPENING: MAY 9<sup>TH</sup>)

TO PUPILS VISITING FROM THE 4<sup>TH</sup> PRIMARY SCHOOL OF THERMI

AN OPEN SCHOOL DAY AT

IES SANTA MARIA, MALLORCA (APRIL 13<sup>TH</sup>)








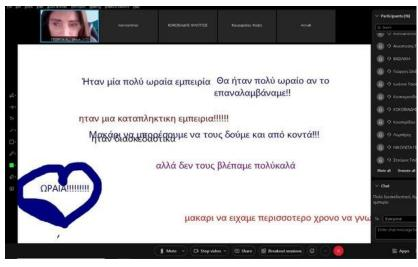


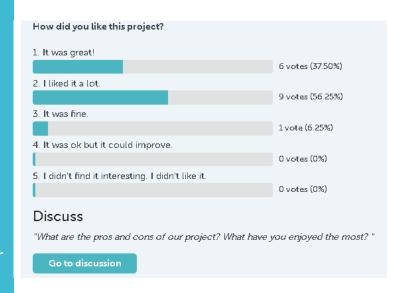
## Project evaluation

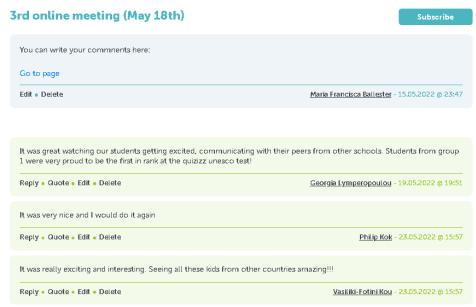
### We loved it!

We've learnt a lot about UNESCO, our culture and the culture of our partner countries, the need to preserve our monuments and traditions, we used many tools to communicate, present and contemplate on our work and findings, we worked together making our creations and following the netiquette rules, we played games and took initiatives, sharing ideas with our partners from other schools!









# Thank you!

We hope to see you in our next year's eTwinning project!

